

TSXV: RDS OTCQB: RMRDF



CAUTIONARY STATEMENT REGARDING FORWARD-LOOKING INFORMATION



Except for historical information certain statements included in this presentation are forward-looking statements within the meaning of Canadian securities laws. Such statements may include words such as "Anticipates", "schedule", "projects", "plans", "targets", "programs", "continues", "estimates", "could", "should", "would" or "will". Forward-looking statements made in this presentation involve significant risks and uncertainties. These risks and uncertainties include the inherent risks involved in the exploration and development of mineral properties. the uncertainties involved in interpreting drilling results and other geological data. fluctuating metal prices. the possibility of project cost overruns or unanticipated costs and expenses. uncertainties relating to the availability and costs of financing needed in the future. and other factors. The Corporation disclaims any intention or obligation to update forward-looking statements if circumstances or management's estimates or opinions should change. The reader is cautioned not to place undue reliance on forward-looking statements.

All references to currency made in this presentation are in Canadian dollars unless otherwise stated.

Vivien Janvier, P.Geo., Ph. D., Director, Geology acts as a Qualified Person as defined in National Instrument 43-101 and has reviewed and approved the technical information in this presentation.

THE O'BRIEN MINE: RICHEST MINE BY GRADE IN QUEBEC



Historical production of 587,121 oz from 1926 - 1957

1.2 million tonnes at 15.25 Au g/t¹

CAPITALIZATION





Management & Insiders, 9.6%

	Institutional Investors, 14.0%	Private Investors, 31.8% ¹	Public Float, 38.2%
 /			

Marshall Precious Metals, 3.0% Renforth Resources, 3.4%



OTCOB: RMRDF

Analyst Coverage



SUSTAINABILITY AND ESG VALUES AT RDS



- We understand that we are part of a broader socio-economic eco-system and we have an important part to play, to make a difference and help build a sustainable future with the smallest footprint possible.
- We focus on Stakeholder Management: we are working on developing a shared value model, focussing on building positive working relationships, with a shared vision focussing on benefits for all of our stakeholders and shareholders.
- « Safety First » is our priority for everyone involved on our projects. In 2022 we are proud to share that we had zero HSEC accidents or incidents.
- The environment in which we operate is precious: RDS is working towards completing its Ecologo© certification, targeted for June 2023.
- As RDS moves forward, it will update and complete its policies and systems, to be aligned with best-in-class practices.

MANAGEMENT





DENIS LACHANCE

Chairman of the board, Interim President & CEO

40+ years mining experience | Executive positions with Koniambo Nickel, Xstrata Nickel, Noranda | Senior positions with TVX (Casa Berardi), Agnico Eagle (Goldex, Joutel).



VIVIEN JANVIER, P.Geo, Ph. D.,

Director, Geology

+10 years of mining/exploration experience | Previously Senior Project Geologist, 3D modelling at Goldspot | Involved in numerous discoveries including Keats high-grade (Newfound Gold)



HUBERT PARENT-BOUCHARD

Chief Financial Officer

12 years accounting/finance/mining experience | Treasurer & Director, CIM Rouyn-Noranda branch



SYLVAIN DOIRE

Environment and Sustainable Development Director

30 years of experience, 10 years at the Ministry of Environment, Quebec | Former Environment Coordinator for Agnico Eagle (Meadowbank and Méliadine), Falco Resources

BOARD OF DIRECTORS





DENIS LACHANCE

Chairman of the board, Interim President & CEO

40+ years mining experience | Executive positions with Koniambo Nickel, Xstrata Nickel, Noranda | Senior positions with TVX (Casa Berardi), Agnico Eagle (Goldex, Joutel).



PIERRE BEAUDOIN

Director

30+ years of mining experience | COO of SilverCrest Metals Inc. | Former COO (2013-2017) of Detour Gold



MICHAEL GENTILE, CFA

Director, Strategic Advisor

20 years capital markets experience | Founding Partner and Senior PM at Bastion asset management | 20+ years as an active/successful mining investor



JEFF SWINOGA, CPA, MBA

Director

25+ years of mining industry experience | President, CEO & Director of Exploits Discovery Corp. | Previously National Mining and Metals Co-Leader at Ernst & Young Canada | Director, PDAC



SIRI C. GENIK Director

25+ years working on major capital projects worldwide |Previously with BHP Canada as Head of Project Services, Glencore (Xstrata)| PDAC Co-chair of the Sustainability and Lands and Regulations Committees



DENIS BOIS

Director

40+ years of mining experience | URSTM Director (1989 to 2017) | Director, Board of Fonds de solidarité FTQ A-T

GEOLOGIC SETTING



- Hosting +100 million ounces the Abitibi greenstone belt straddling the border between Ontario and Quebec in eastern Canada, is one of the largest and best-preserved Neoarchean greenstone belts in the world.
- The southern portion of the Abitibi greenstone belt is marked by the Larder-Lake-Cadillac Break.
- **The O'Brien gold** project straddles the deep-seated structure over **5.2km and covers 13.5 km** in the underexplored Pontiac Group.

World-class high-grade archean gold deposits:

Red Lake mine - Red Lake



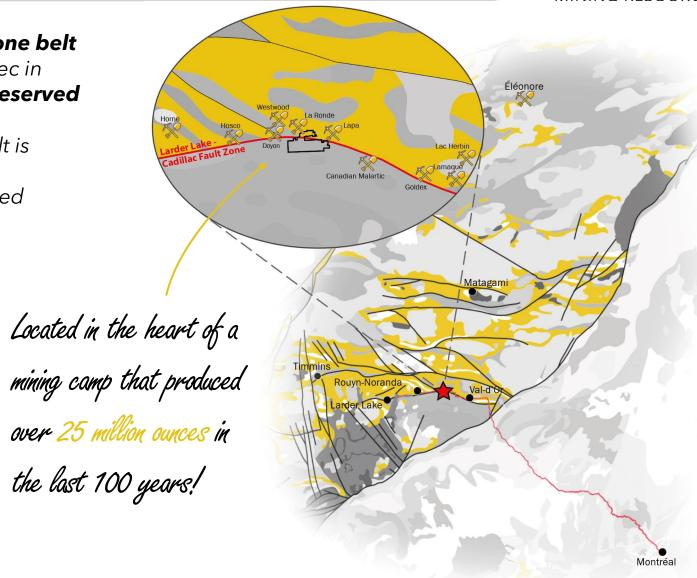
+6.5M oz Au produced¹

Macassa mine - Kirkland Lake

AGNICO EAGLE +6.5M oz Au produced²

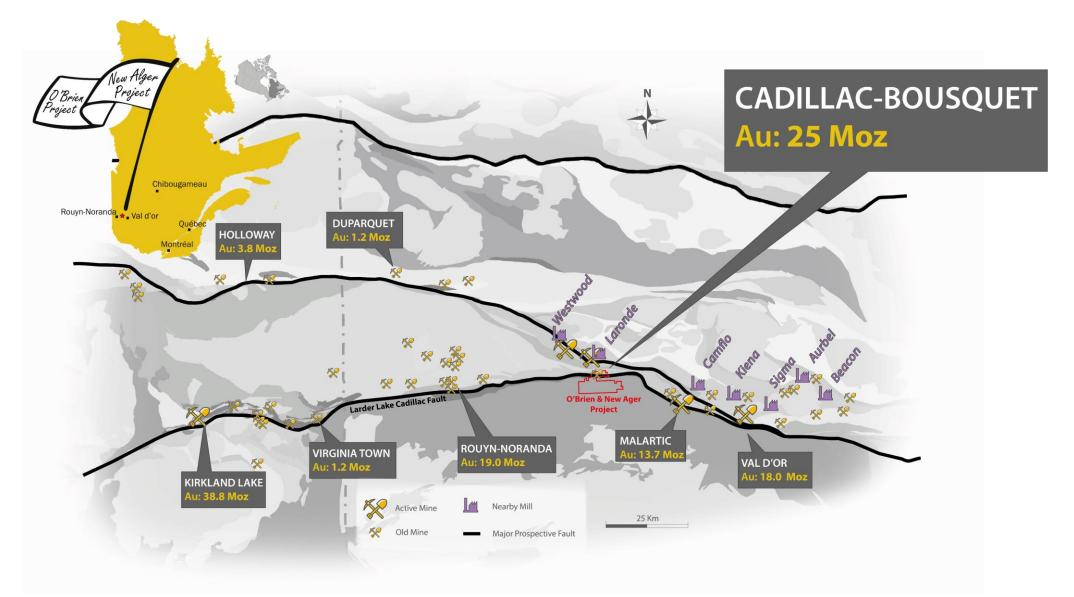
Doyon mine - Rouyn-Noranda





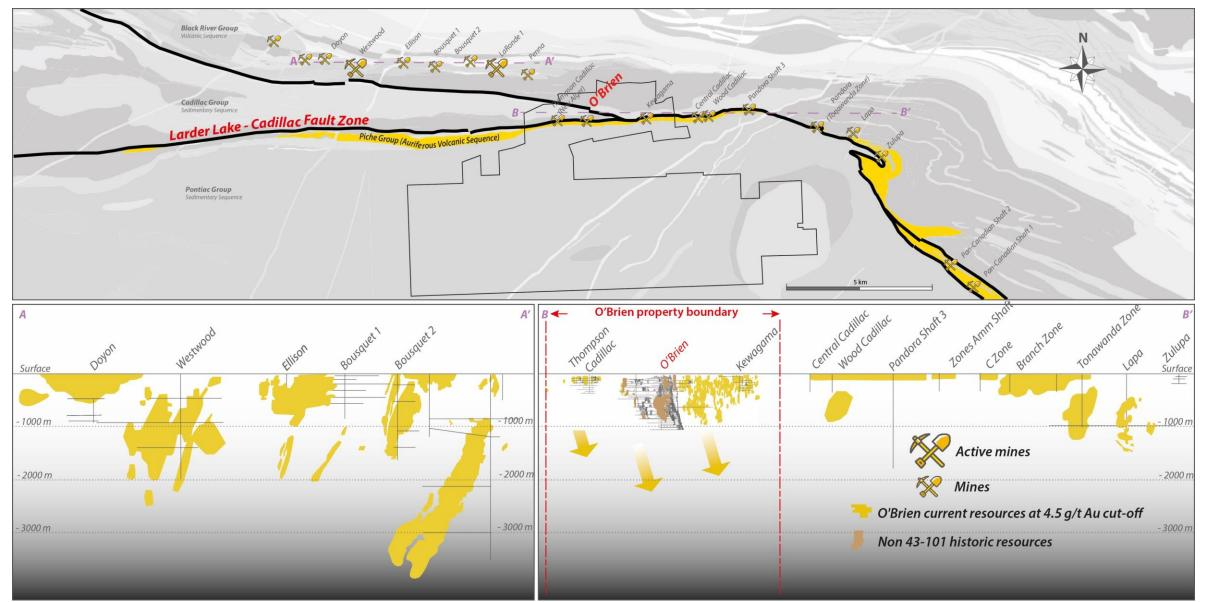
CADILLAC MINING CAMP GEOLOGICAL MAP





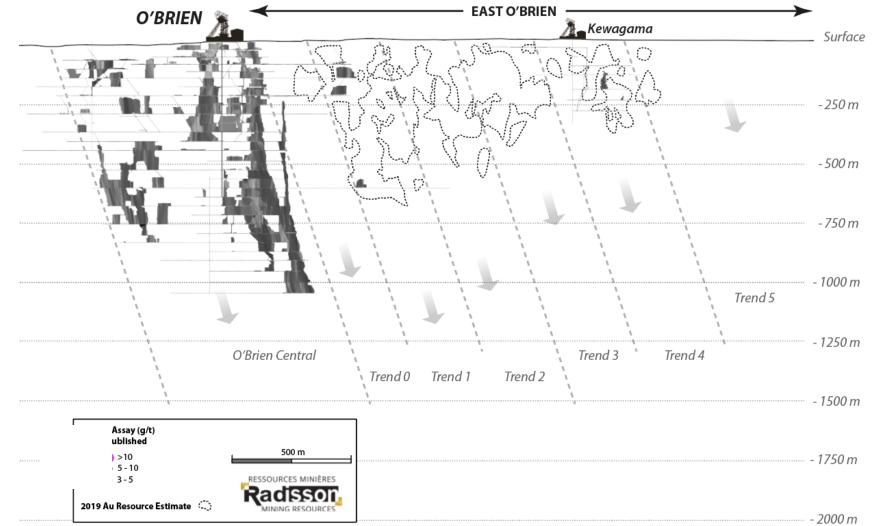
CADILLAC MINING CAMP GEOLOGICAL MAP



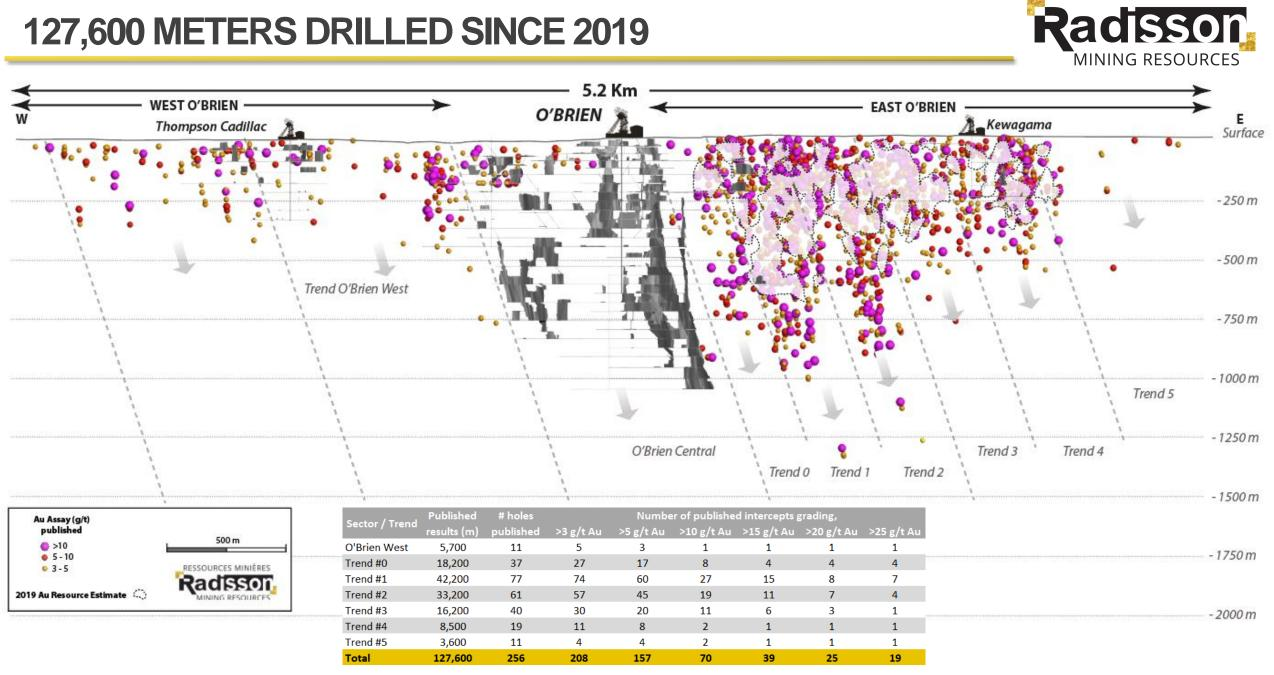


2019 MRE – 1.2 KM ALONG THE PROLIFIC L-L-C-B





127,600 METERS DRILLED SINCE 2019

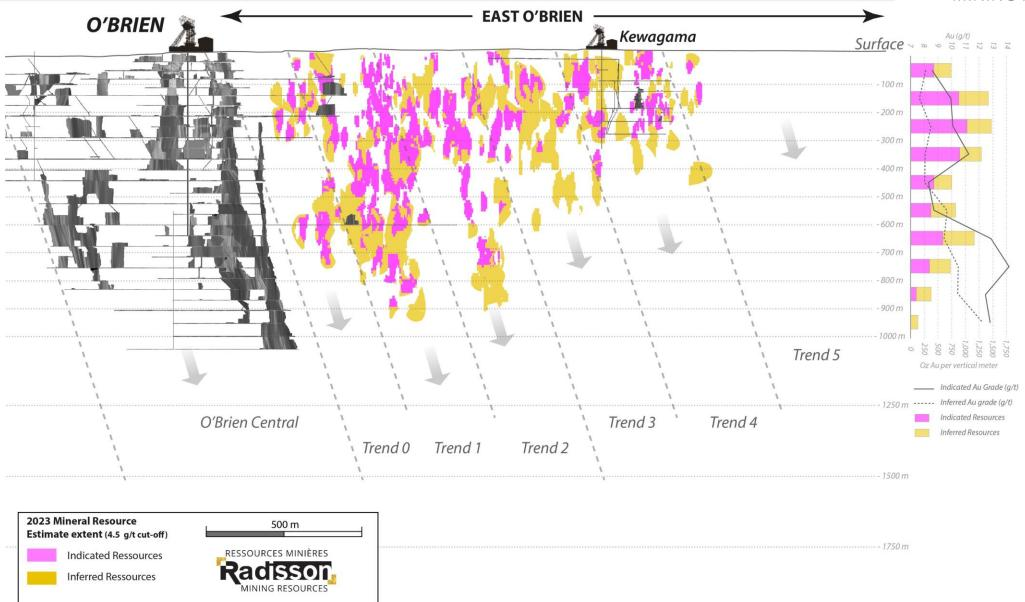




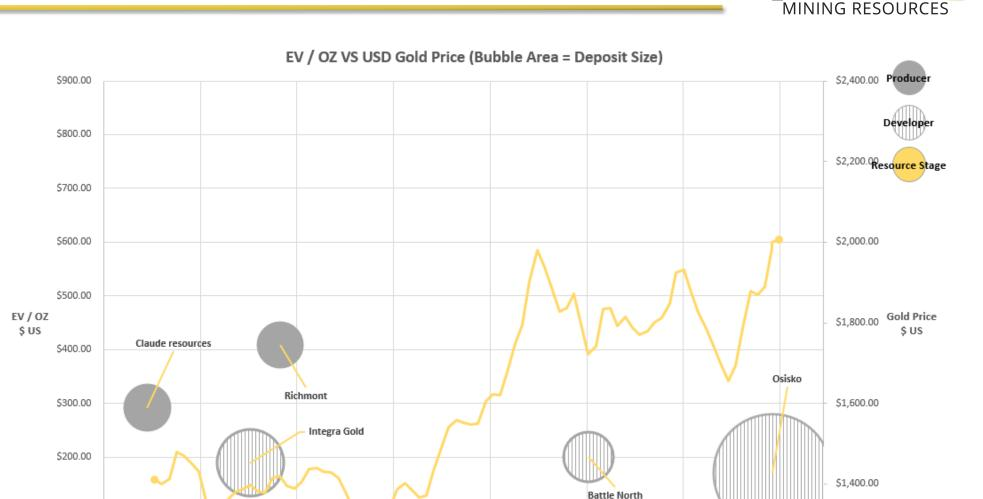
		Indicated resources			Inferred resources				
	O'Brien deposit ¹	Tonnage	Grade	Metal	Tonnage	Grade	Metal		
Cut-off Grade	Resource date	(t)	(g/t Au)	(oz Au)	(t)	(g/t Au)	(oz Au)		
	July 2019	1,115,000	8.85	318,000	777,000	6.73	168,000		
4.5 g/t Au	March 2023	1,517,000	10.26	501,000	1,616,000	8.64	449,000		
		+402,000	+1.41	+183,000	+839,000	+1.91	+281,000		
	Increase	+36%	+16%	+58%	+108%	+28%	+167%		
	July 2019	1,906,000	6.67	409,000	1,500,000	5.29	255,000		
3.0 g/t Au	March 2023	2,118,000	8.46	576,000	3,668,000	5.79	683,000		
3.0 g/t Au		+212,000	+1.79	+167,000	+2,168,000	+0.51	+428,000		
	Increase	+11%	+27%	+41%	+144%	+10%	+168%		

2023 MRE – O'Brien East





HIGH-GRADE ASSETS IN TIER 1 JURISDICTION – SCARCE COMMODITY! Radisson



Jan-20

Radisson

Mar-22

Feb-21

\$1,200.00

May-23

Average gold price **\$US 1,395**

Average takeover premium **40%**

Average EV / OZ **\$US 252**

Current Gold Price \$US 2,000

Radisson EV/OZ \$US 43 \$100.00

Ś-

Sep-15

Oct-16

Nov-17

Dec-18

TSXV:RDS

RESULTS POINTING TO STRONG RESOURCE GROWTH POTENTIAL





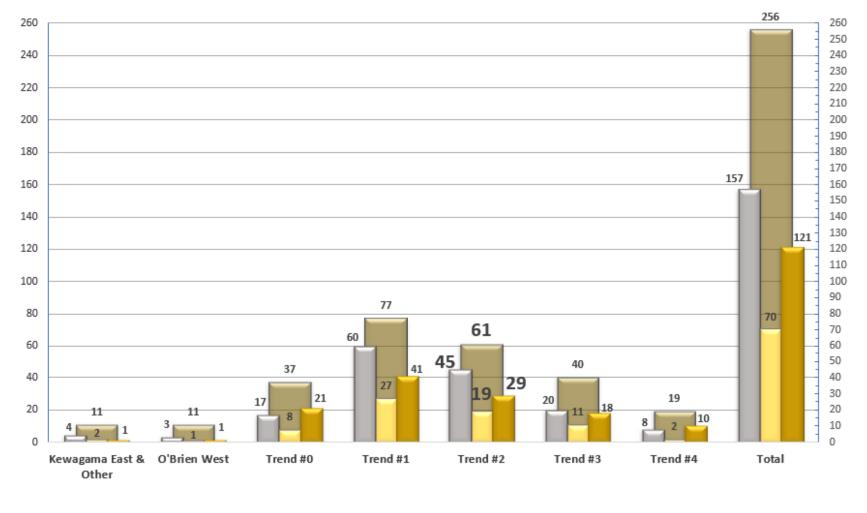
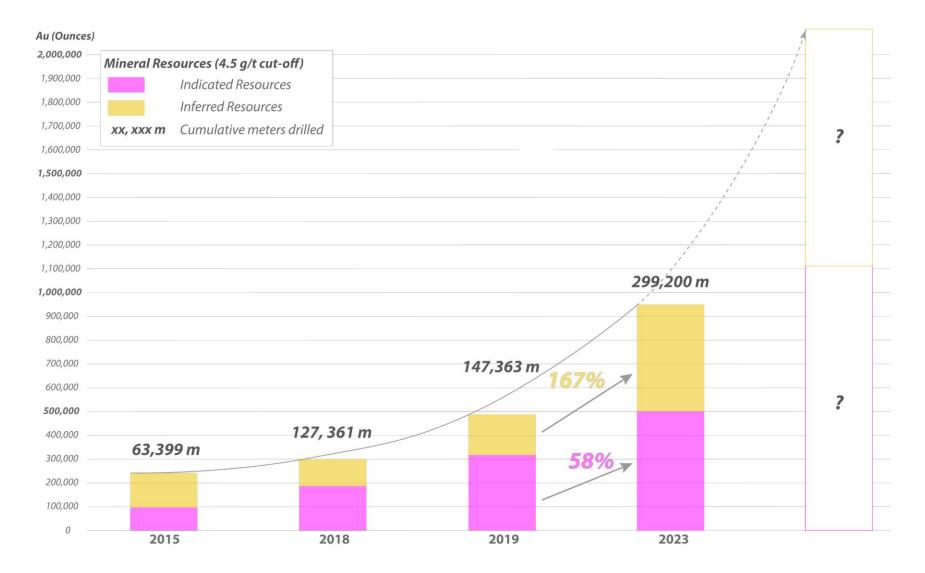


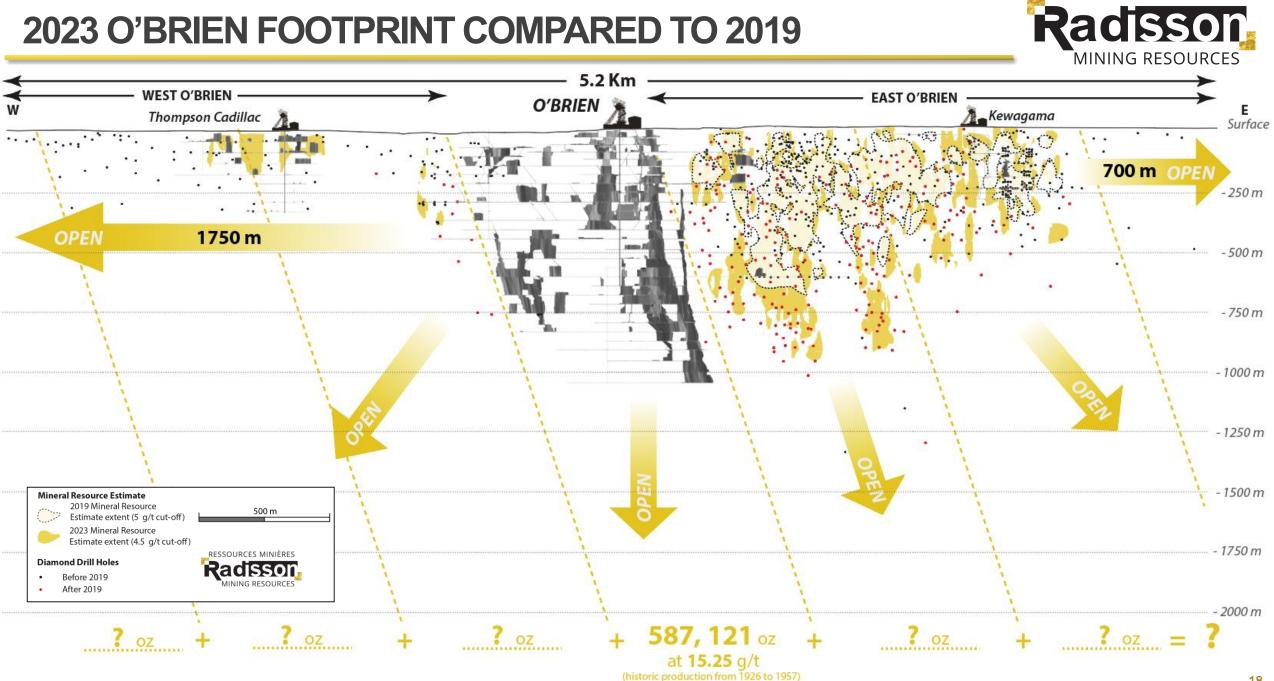
Image: Second state in the second state in the second state is a second state in the s

+ 235,000 M SINCE 2016



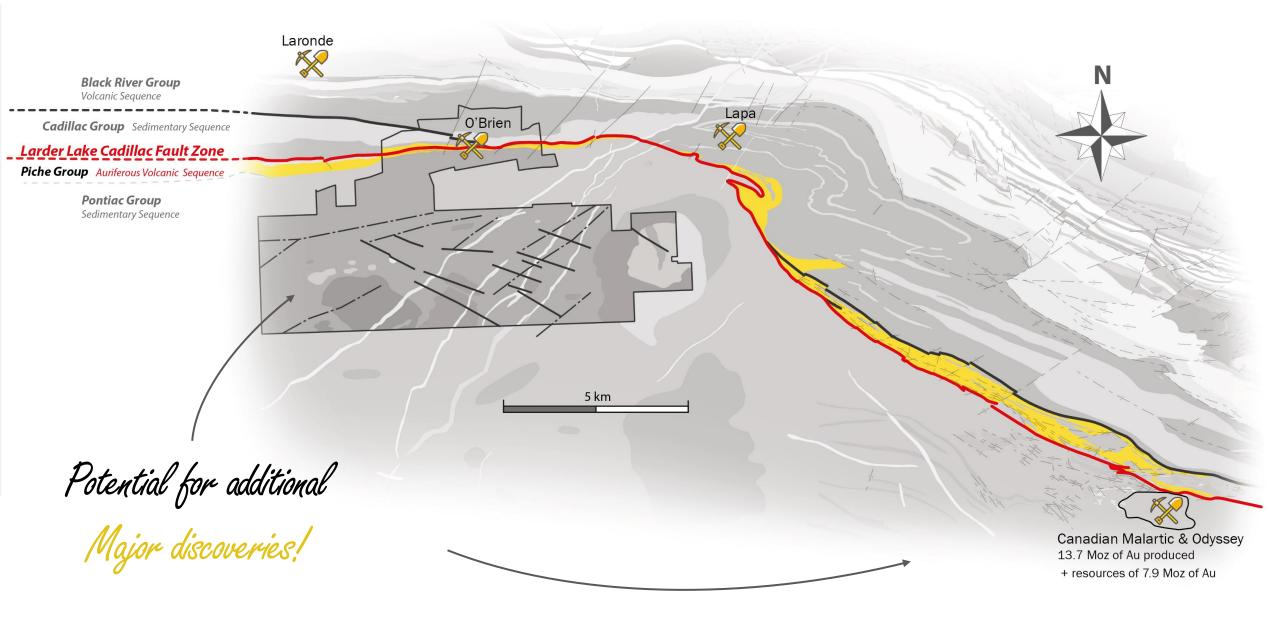


2023 O'BRIEN FOOTPRINT COMPARED TO 2019



CADILLAC MINING CAMP GEOLOGICAL MAP





RDS – KEY TAKEAWAYS



Location, location, location!

- ✓ Nearby all required infrastructures, services and labour to support exploration, development and production
- ✓ Acquisition of the New Alger property: 5.2 km along LLCB + 50km² in Group home of the Canadian-Malartic complex
- $\checkmark\,$ Advantageous \$150 all-in cost / meter drilled ^
- $\checkmark~$ \$48 Cad discovery cost for 3.1 high-grade oz / drilled meter

Grade is King !

- ✓ \$ 25M exploration expenditures in last 3 years
- $\checkmark\,$ Doubled high quality ounces: approx. 1M oz 50% in Indicated and 50% in Inferred
- ✓ Strong predictability of high-grade mineralization from robust geological model

Double digit grade with Strong upside

- $\checkmark~75\%$ of current resource located above 600 m vertical depth
- $\checkmark\,$ More than 1,250 oz / vertical meter in well defined elevation of the resource area
- Resource area only 33% of the 5.2 km land package along the LLCB fault
- O'Brien East open for 700 m along strike
- O'Brien West open for 1,750 m along strike
- New Alger potential being tested for the first time following 7.33 g/t Au erratic block discovery

CONTACT INFORMATION





Denis V. Lachance Interim President & CEO dlachance@radissonmining.com Hubert Parent-Bouchard Chief Financial Officer hpbouchard@radissonmining.com Investors inquiries 1.819.763.9969 ir@radissonmining.com

Radisson Mining Resources Inc. 50 rue du Petit-Canada Rouyn-Noranda, Qc JOY 1C0 www.radissonmining.com

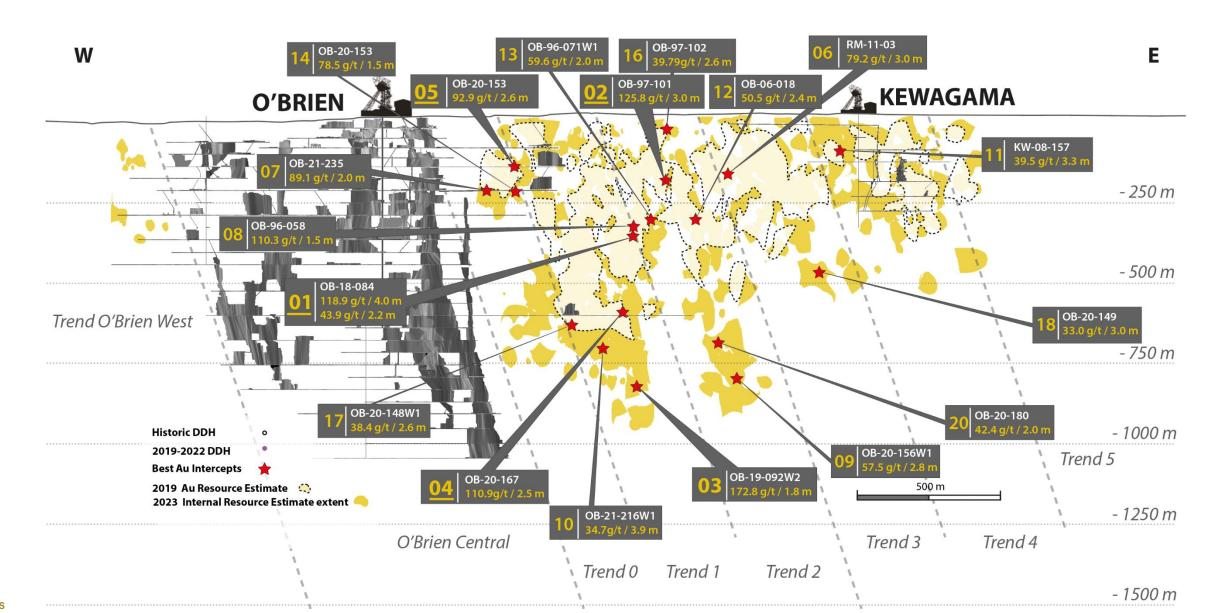




	Indicate	ces	Inferred resources			
	Tonnage	Grade	Metal	Tonnage	Grade	Metal
Cut-off Grade	(t)	(g/t Au)	(oz Au)	(t)	(g/t Au)	(oz Au)
6.0 g/t Au	1,012,000	12.80	417,000	945,000	11.12	338,000
5.0 g/t Au	1,313,000	11.12	470,000	1,334,000	9.46	406,000
4.5 g/t Au	1,517,000	10.26	501,000	1,616,000	8.64	449,000
4.0 g/t Au	1,770,000	9.40	535,000	2,007,000	7.78	502,000
3.5 g/t Au	2,065,000	8.59	571,000	2,522,000	6.96	564,000
3.0 g/t Au	2,118,000	8.46	576,000	3,668,000	5.79	683,000

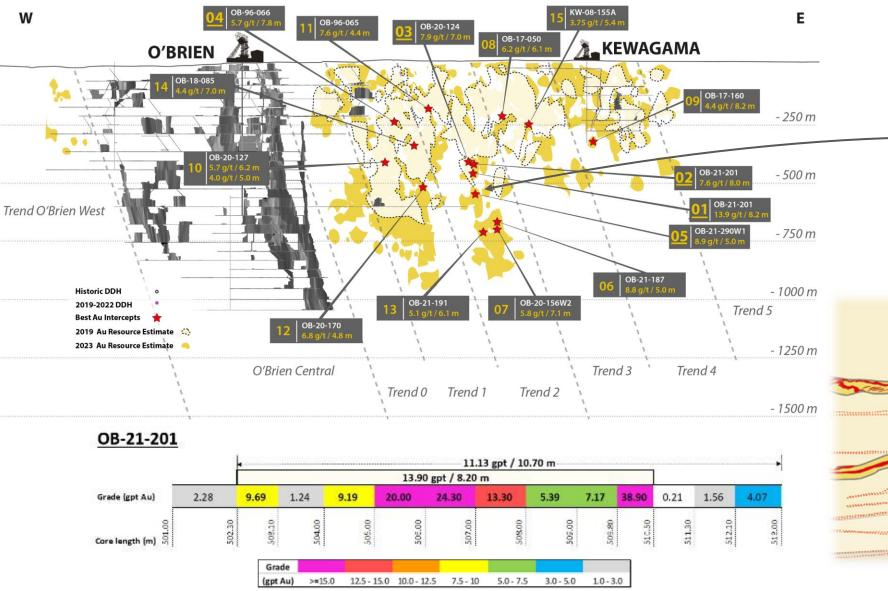
*All Indicated and Inferred resources classified at Cut-off-grade of 4.5 g/t Au





VEINS CONTINUITY SHOWING IMPRESSIVE THICKNESS LOCALLY





Veins can be thick such as \mathcal{S}



